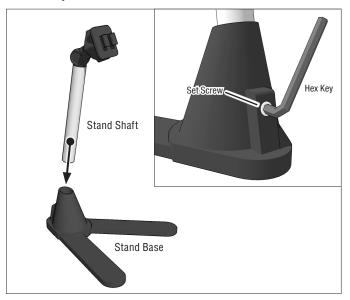
## **TAB-STAND2** | 10" Tablet Stand with Adustable Holder



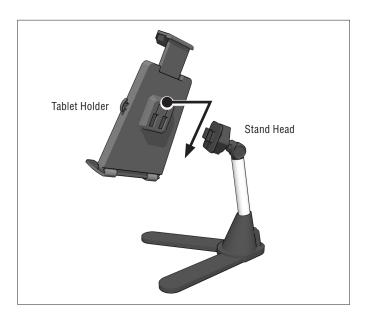
 Insert Stand Shaft into Stand Base, secure with Set Screw and hex key



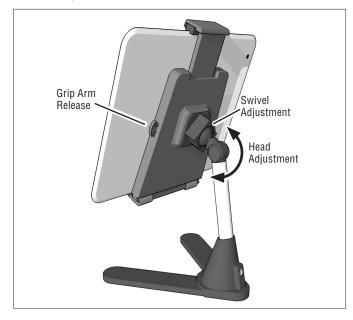
Place tablet on support legs, push down firmly on Grip Arm to hold tablet



2 Attach Holder to the Stand Head



4 Adjust the mount to desired position; release tablet by pushing the Grip Arm Release





www.arkon.com Arcadia, CA 91006 USA Designed in the USA | Made in Taiwan © Copyright 2012 Arkon Resources, Inc.

Consumer Hotline: USA (800) 841-0884 INT'L (626) 254-9005 Monday - Friday 9am - 5pm, PST rev. 051412