# CM012 | Deluxe Weighted "Friction Style" Dash Mount with Safety Hook

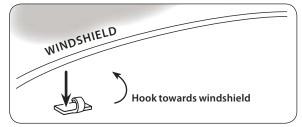


## **Dash Mount Installation**

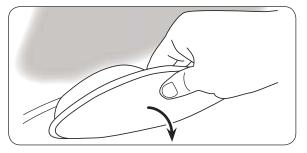
Step 1. Find a safe location on the vehicle dash that is not in an air bag deployment zone or will obstruct view of the road.



Optional Safety hook installation will add extra stability. Step 2. Clean the area with the included alcohol pad and let dry. Remove the adhesive backing on the safety hook base. The hook curve must point towards the windshield. Press and hold the hook down on the dash surface for about a minute. Allow 24 hrs. to cure to the dash surface at room temperature (72° F.)



Place the loop on the back of the dash mount around the Step 3. safety hook and place on the dash in front of the hook.





#### Safety Precautions

Do not install Arkon products over an air bag cover or within the air bag deployment zone. Arkon Resources, Inc. assumes no responsibility of liability for injury or death as a result of car crashes and/or air bag deployment.

Arkon is not responsible for any damages caused to your car, your device, or yourself due to the installation or use of this pedestal mount.

# **Package Contents:**

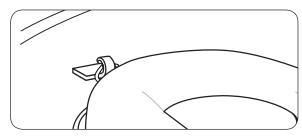
(1) CM012 - Deluxe weighted "friction style" dash mount (1) Optional adhesive safety hook (recommended but not required) (1) Alcohol cleaning pad

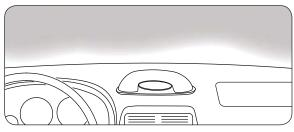
Do not place mount in or near an air bag deployment zone or where it will obstruct view of the road.

#### **Compatibility Notes:**

• This mount will work with all windshield suction pedestals, regardless of manufacturer, with a suction cup of 80mm max.

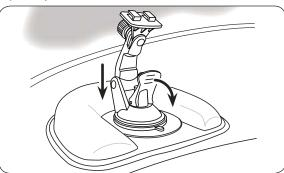
 Compatible with Garmin, Magellan, TomTom, Navigon, HP, Mio, Blaupunkt, Becker, MyGuide, Alpine, Pioneer, JVC, Pharos, Sony, Route 66, LG, Nokia, Acer, and other Portable Navigation Devices.





### Windshield Suction Pedestal Installation

Step 1. Place the suction cup of the windshield pedestal (sold separately, not included) down on the circular mounting disc in the center of the dash mount. Secure the pedestal to the mount before attaching your GPS device (sold separately, not included).



All brand names and product names are trademarks or registered trademarks of their respective owners.



The Mobile Mounting Specialists™

**Consumer Hotline:** USA (800) 841-0884 INT'L (626) 254-9005 Monday - Friday 9 am - 5 pm, PST

www.arkon.com Arcadia, CA 91006 USA Designed in USA | Made in China © Copyright 2008 Arkon Resources, Inc.