IPM2-HDCS2T | Hard Case Holder for Apple® iPad



IPM2-HDCS2T Hard Case Holder for Apple iPad

Package Contents:

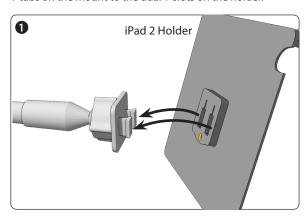
(1) IPM2-HDCS2T - iPad 2 Hard Case Holder



Do not place mount in or near an air bag deployment zone or where it will obstruct view of the road.

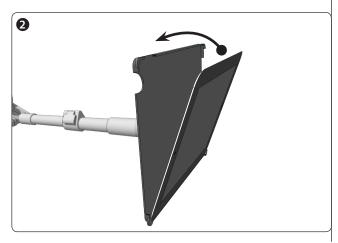
Windshield Mounting

Attach the Tablet holder to the mount by inserting the dual T-tabs on the mount to the dual T-slots on the holder.

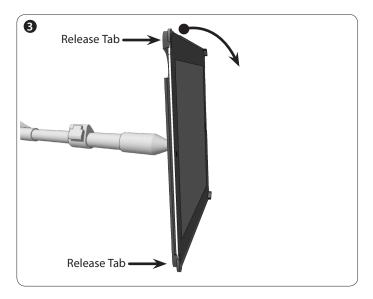


Mounting and removing the iPad from the Holder

Insert iPad into the hard case iPad holder until it clicks into position. Adjust the position of the iPad for optimum viewing and tighten the ring on the swivel ball head to lock into position.



3 Remove iPad by pushing back the release tabs on the corners of the hard case iPad holder.





Safety Precautions

Do not install Arkon products over an air bag cover or within the air bag deployment zone. Arkon Resources, Inc. assumes no responsibility of liability for injury or death as a result of car crashes and/or air bag deployment.

Arkon is not responsible for any damages caused to your car, your device, or yourself due to the installation or use of this pedestal mount.



RESOURCES INC. The Mobile Mounting Specialists™

Consumer Hotline: www.arkon.com
USA (800) 841-0884 Arcadia, CA 91006 USA
INT'L (626) 254-9005 Designed in USA | Made in China and Taiwan
Monday - Friday 9 am - 5 pm, PST © Copyright 2011 Arkon Resources, Inc.